Bachelor of Management **Class of 2023 Graduate Employment**

EMPLOYMENT OVERVIEW

83%


of active job seekers found employment within 6 months of graduation





55% 41% of respondents reported a salary of \$50K or above

of respondents reported a salary of \$55K or above



TOP INDUSTRIES

Finance & **Banking**

Business, Management & Admin





TOP WAYS JOBS WERE SECURED

36% Networking

36% Job Postings

7% Rehired from Co-op/Internship

Response rate: 84% of graduating class Salary response rate: 79% of employed graduates Collection period ends 6 months after convocation



dal.ca/mcs

FACULTY OF MANAGEMENT

Bachelor of Commerce Co-op **Class of 2023 Graduate Employment**

EMPLOYMENT OVERVIEW



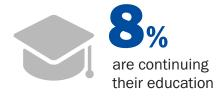
of active job seekers found employment within 6 months of graduation





61% 49% of respondents reported a salary of \$50K or above

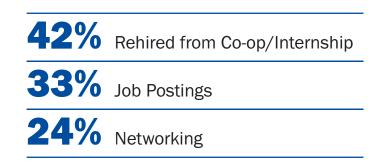
of respondents reported a salary of \$55K or above



TOP INDUSTRIES



HOW JOBS WERE SECURED



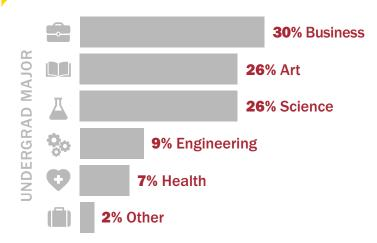
Response rate: 85% of graduating class Salary response rate: 71% of employed graduates Collection period ends 6 months after convocation



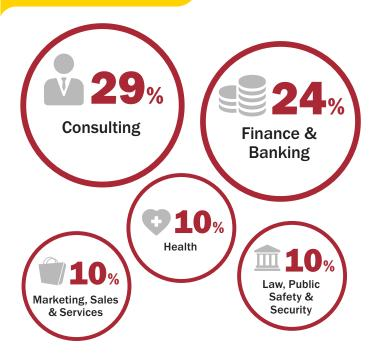
dal.ca/mcs

Corporate Residency MBA Class of 2023 Graduate Employment

CLASS PROFILE



TOP INDUSTRIES



EMPLOYMENT OVERVIEW



of active job seekers found employment within 6 months of graduation



\$71,320

average annual compensation

169% increase in average compensation vs pre-program



of active job seekers found work in Nova Scotia

TOP WAYS JOBS WERE SECURED

44% Networking

27% Job Postings

22% Rehired from Co-op/Internship

Response rate: **100**% of graduating class Salary response rate: **93**% of employed graduates Collection period ends 6 months after convocation



dal.ca/mcs